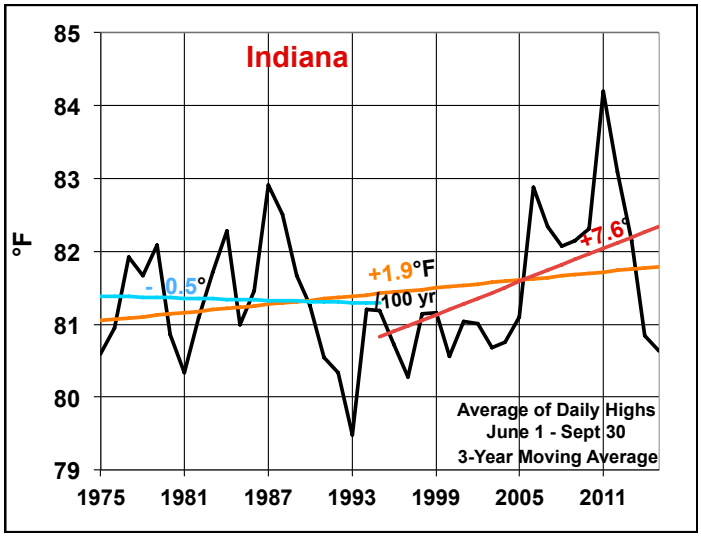
Indiana
°F
85
84
83
82
81
80
79
1975
1981
1987
1993
1999
2005
2011
- 0.5°
+1.9°F
/100 yr
+7.6°
Average of Daily Highs
June 1 - Sept 30
3-Year Moving Average

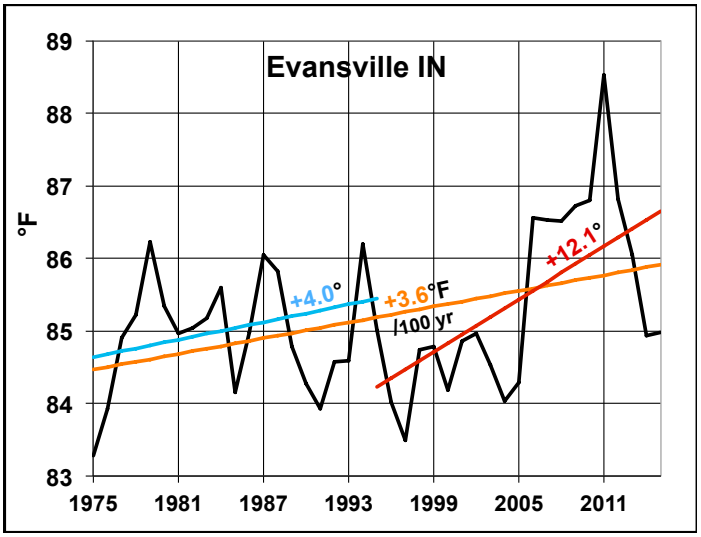
Evansville IN
°F
89
88
87
86
85
84
83
1975
1981
1987
1993
1999
2005
2011
+4.0°
+3.6°F
/100 yr
+12.1°

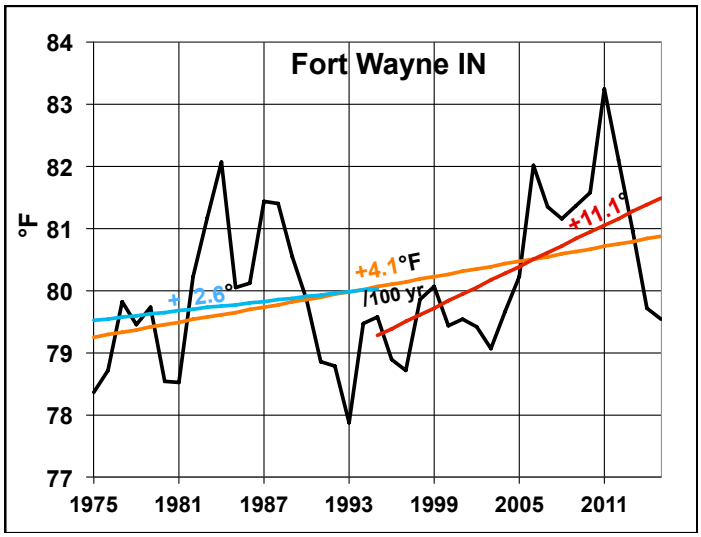
Fort Wayne IN
°F
84
83
82
81
80
79
78
77
1975
1981
1987
1993
1999
2005
2011
+ 2.6°
+4.1°F
/100 yr
+11.1°

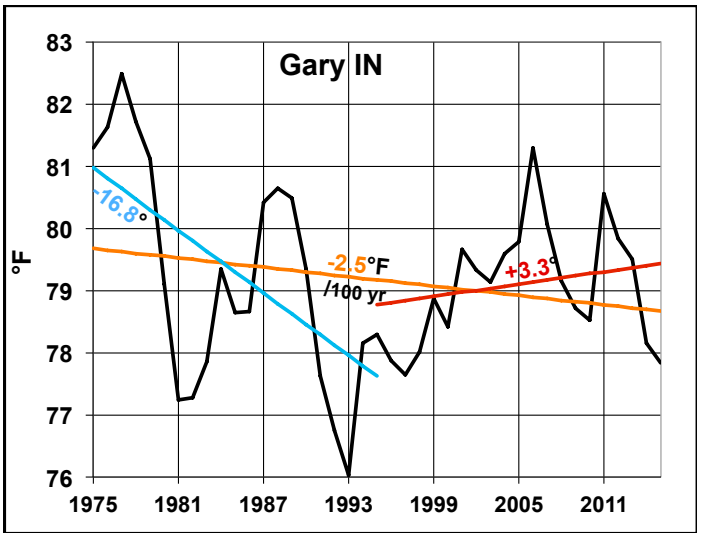
Gary IN
°F
83
82
81
80
79
78
77
76
1975
1981
1987
1993
1999
2005
2011
-16.8°
-2.5°F
/100 yr
+3.3°

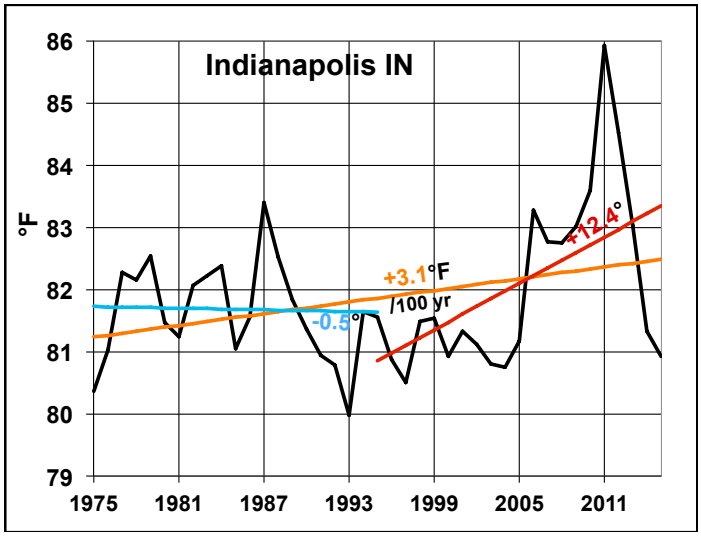
Indianapolis IN
°F
86
85
84
83
82
81
80
79
1975
1981
1987
1993
1999
2005
2011
-0.5°
+3.1°F
/100 yr
+12.4°

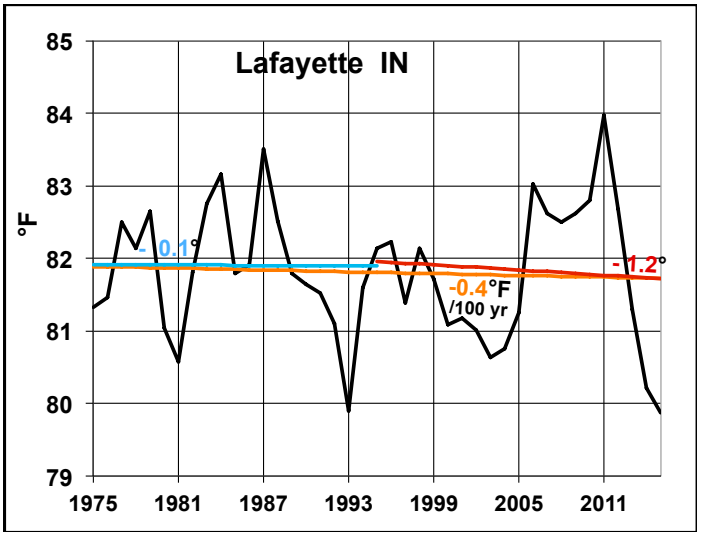
Lafayette IN
°F
85
84
83
82
81
80
79
1975
1981
1987
1993
1999
2005
2011
- 0.1°
-0.4°F
/100 yr
-1.2°

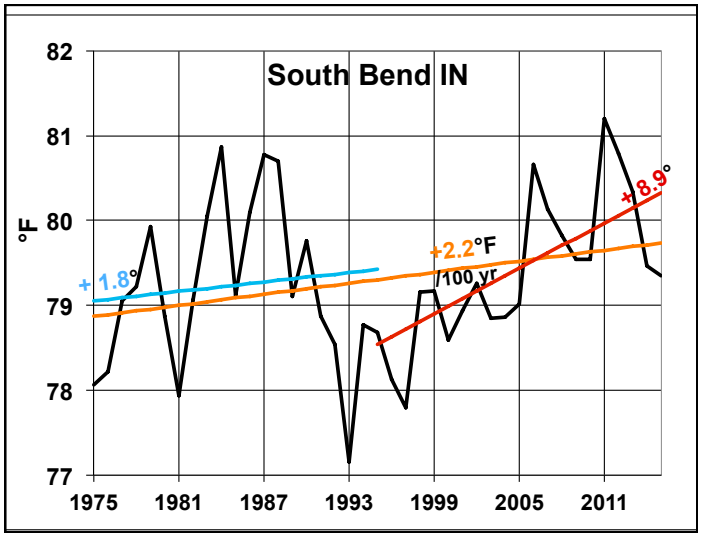
South Bend IN
°F
82
81
80
79
78
77
1975
1981
1987
1993
1999
2005
2011
+ 1.8°
+2.2°F
/100 yr
+ 8.9°

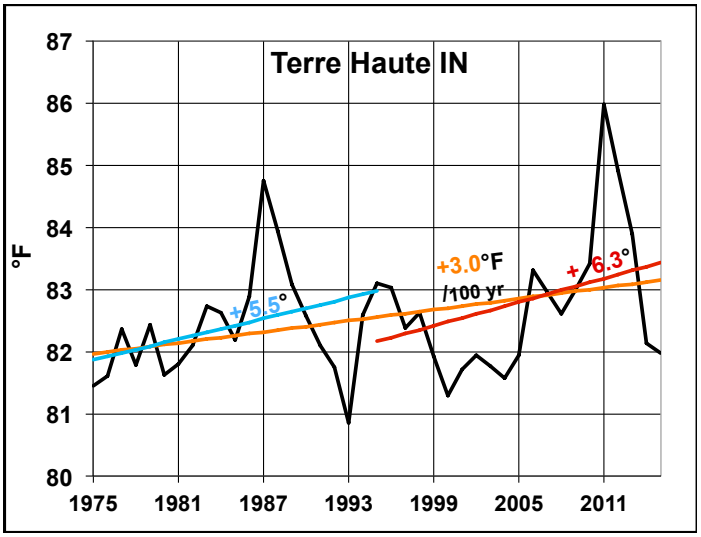
Terre Haute IN
°F
87
86
85
84
83
82
81
80
1975
1981
1987
1993
1999
2005
2011
+ 5.5°
+3.0°F
/100 yr
+ 6.3°