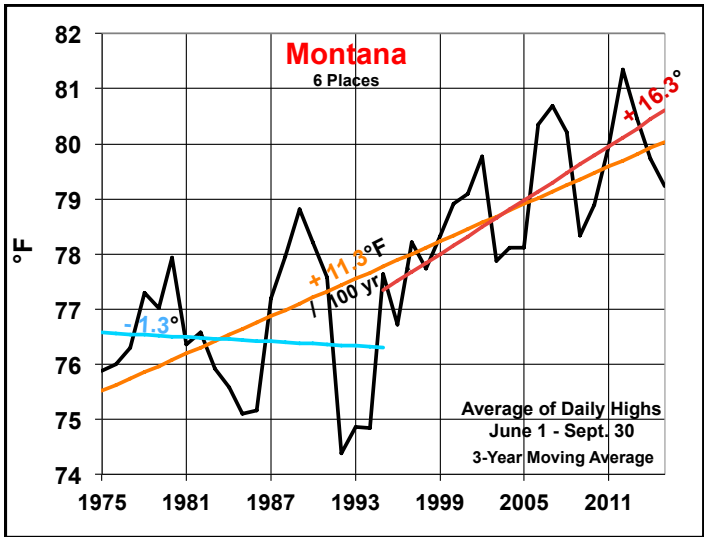
Montana
6 Places
°F
82
81
80
79
78
77
76
75
74
1975
1981
1987
1993
1999
2005
2011
-1.3°
+11.3°F
/100 yr
+16.3°
Average of Daily Highs
June 1 - Sept. 30
3-Year Moving Average

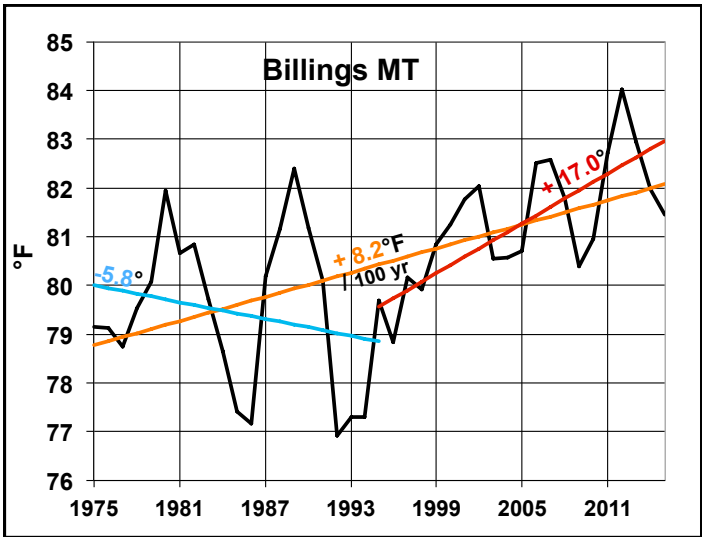
Billings MT
°F
85
84
83
82
81
80
79
78
77
76
1975
1981
1987
1993
1999
2005
2011
-5.8°
+ 8.2°F
/100 yr
+17.0°

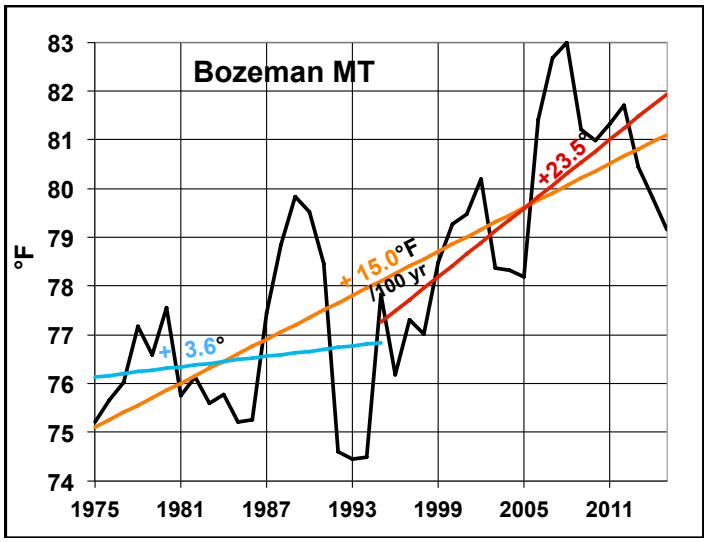
Bozeman MT
°F
83
82
81
80
79
78
77
76
75
74
1975
1981
1987
1993
1999
2005
2011
+ 3.6°
+ 15.0°F
/100 yr
+23.5°

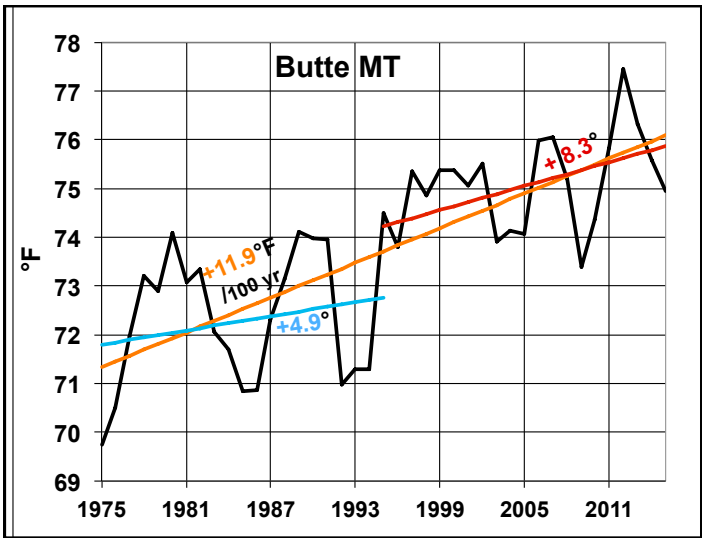
Butte MT
°F
78
77
76
75
74
73
72
71
70
69
1975
1981
1987
1993
1999
2005
2011
+11.9°F
/100 yr
+4.9°
+ 8.3°

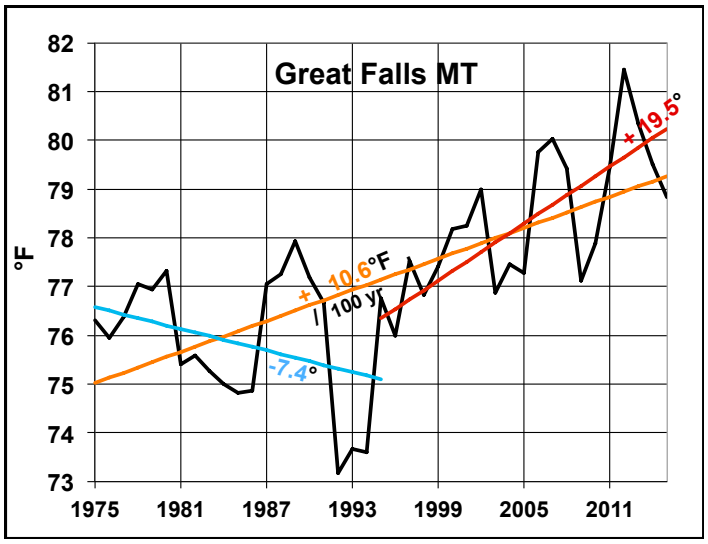
Great Falls MT
°F
82
81
80
79
78
77
76
75
74
73
1975
1981
1987
1993
1999
2005
2011
-7.4°
+ 10.6°F
/ 100 yr
+19.5°

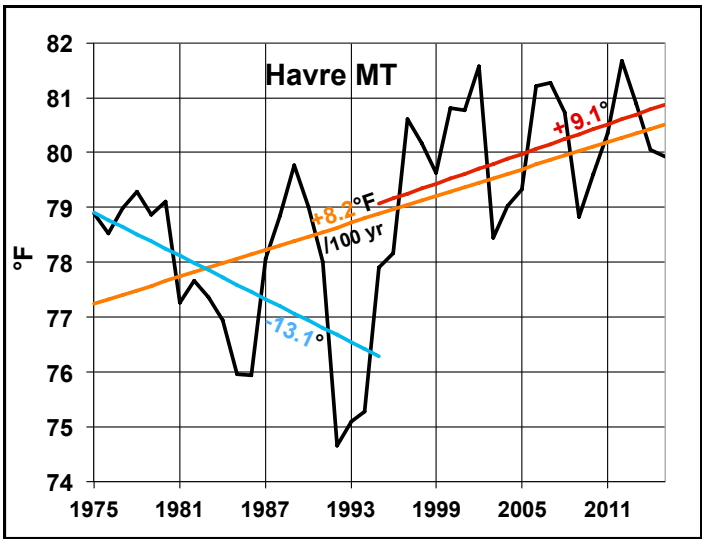
Havre MT
°F
82
81
80
79
78
77
76
75
74
1975
1981
1987
1993
1999
2005
2011
-13.1°
+8.2°F
/100 yr
+9.1°

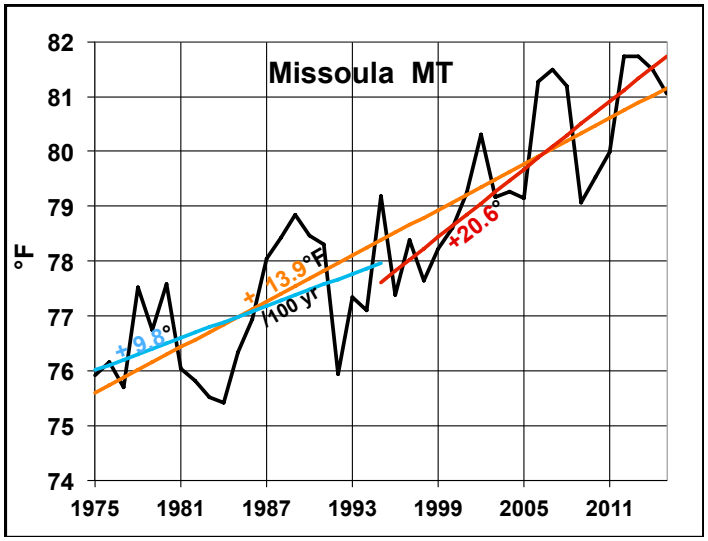
Missoula MT
°F
82
81
80
79
78
77
76
75
74
1975
1981
1987
1993
1999
2005
2011
+9.8°
+13.9°F
/100 yr
+20.6°