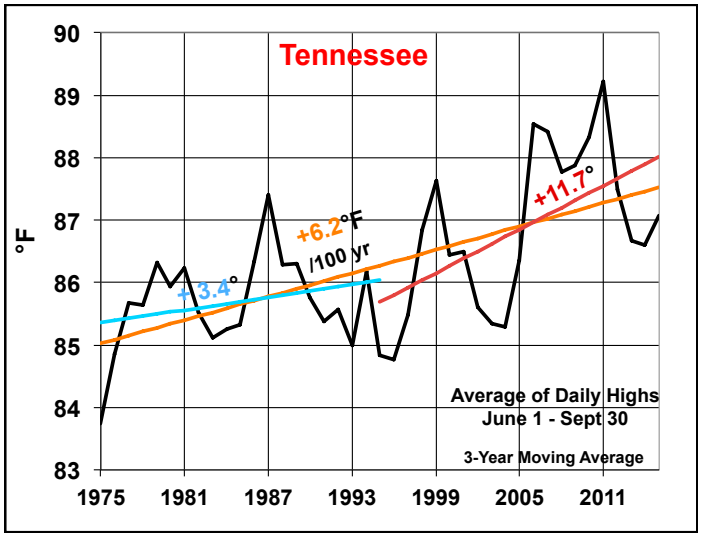
Tennessee
°F
90
89
88
87
86
85
84
83
1975
1981
1987
1993
1999
2005
2011
+3.4°
+6.2°F
/100 yr
+11.7°
Average of Daily Highs
June 1 - Sept 30
3-Year Moving Average

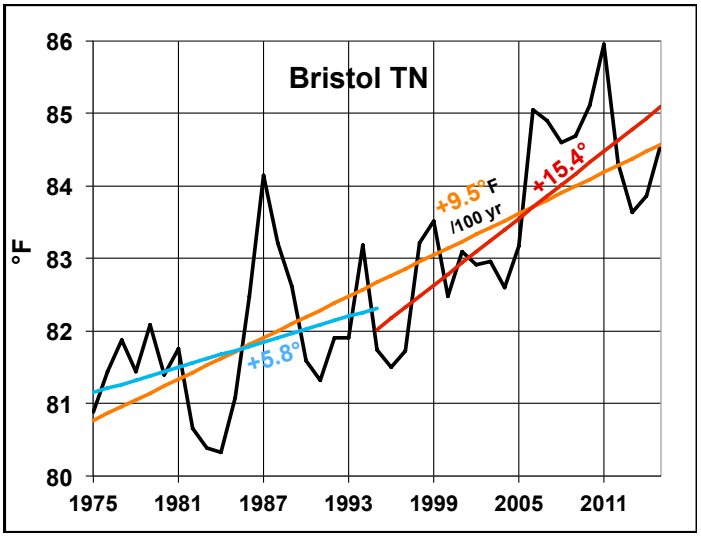
Bristol TN
°F
86
85
84
83
82
81
80
1975
1981
1987
1993
1999
2005
2011
+5.8°
+9.5°F
/100 yr
+15.4°

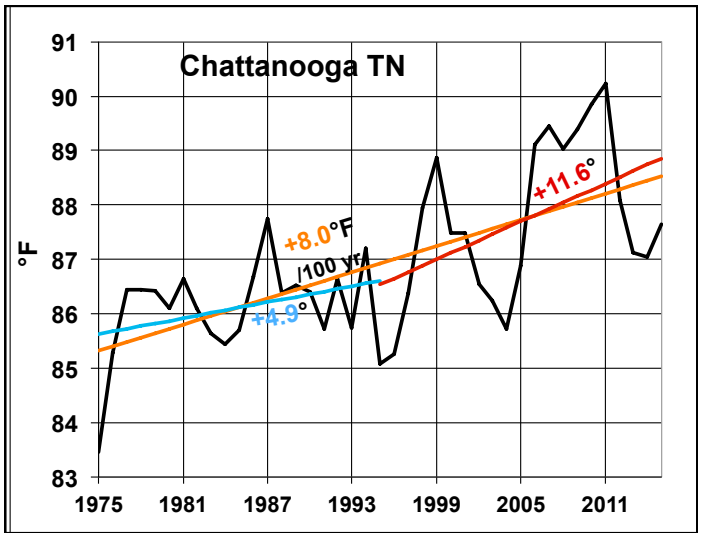
Chattanooga TN
°F
91
90
89
88
87
86
85
84
83
1975
1981
1987
1993
1999
2005
2011
+4.9°
+8.0°F
/100 yr
+11.6°

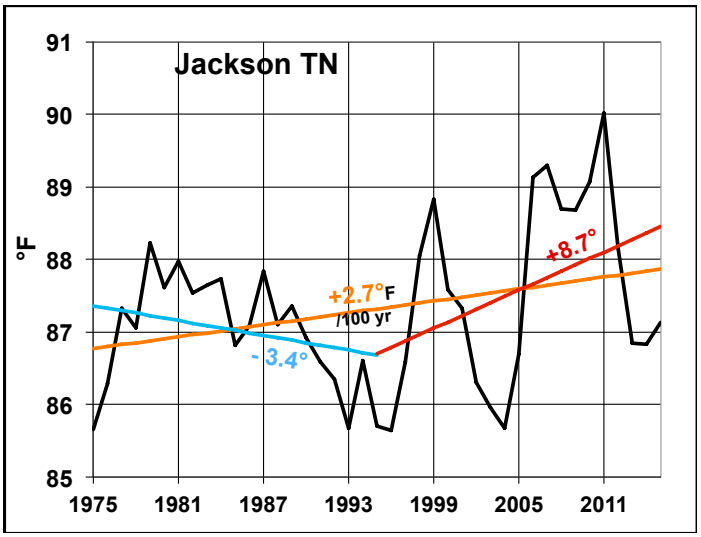
Jackson TN
°F
91
90
89
88
87
86
85
1975
1981
1987
1993
1999
2005
2011
- 3.4°
+2.7°F
/100 yr
+8.7°

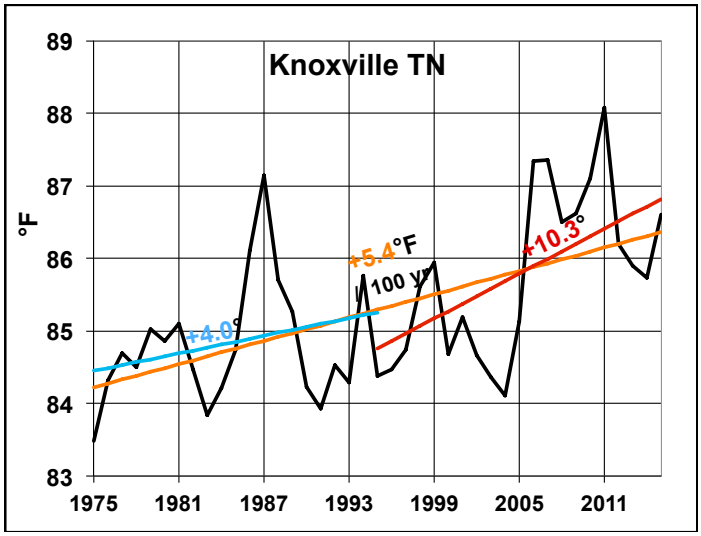
Knoxville TN
°F
89
88
87
86
85
84
83
1975
1981
1987
1993
1999
2005
2011
+4.0°
+5.4°F
/100 yr
+10.3°

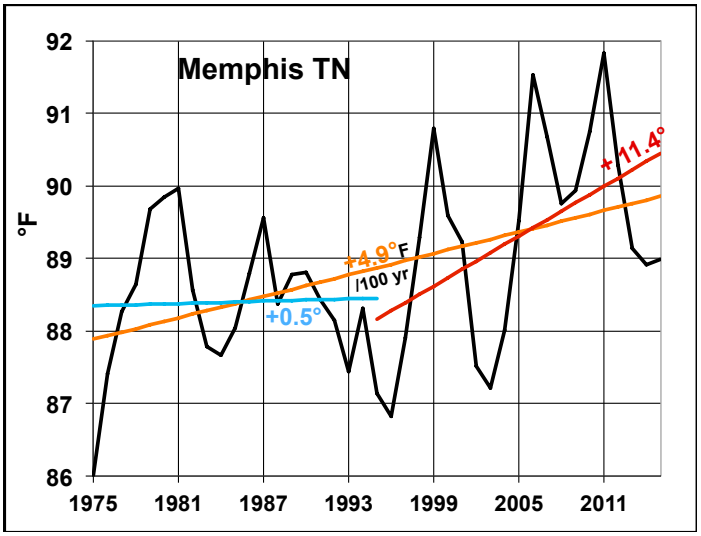
Memphis TN
°F
92
91
90
89
88
87
86
1975
1981
1987
1993
1999
2005
2011
+0.5°
+4.9°F
/100 yr
+11.4°

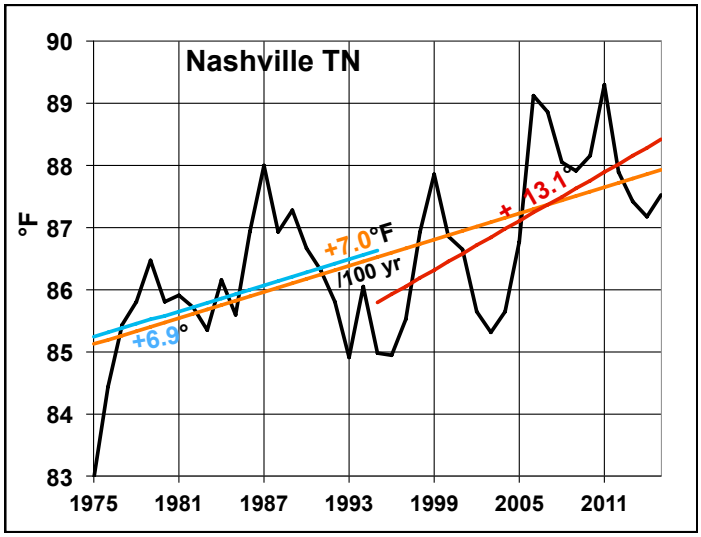
Nashville TN
°F
90
89
88
87
86
85
84
83
1975
1981
1987
1993
1999
2005
2011
+7.0°F
/100 yr
+6.9°
+13.1°